TEACHER REPORT

Name of Teacher	MENG RUIJIE
Course CS5219-Automated Software Validation (LECTURE)	
Academic Year/Sem	2023/2024 - SEM 1
Department	COMPUTER SCIENCE
Faculty	SCHOOL OF COMPUTING

Raters	Student
Responded	14
Invited	32
Response Ratio	44%

Note:

Class Size = Invited; Response Size = Responded; Response Rate = Response Ratio

A. GUIDELINES FOR INTERPRETING THE REPORT

The teacher evaluation report is for developmental purposes and is meant to help identify strengths and areas for improvement. Please consider the following recommendations that will aid in interpreting the results:

- 1. Examine the report by taking note of patterns in order to consider how best to act on the feedback your students have taken the time to provide. Use the reflection section at the end to reflect upon how you might act on the feedback.
- 2. These evaluations stem from student perception and thus constitute one source of evidence among others as to the quality of your teaching. Any response to the feedback should be based on the most representative results rather than on outlying responses.
- 3. Upon getting a general sense as to what has gone well, and which areas may require attention and improvement, it is important to drill down to the related questions. These questions can help guide future action if feedback from students suggest areas for improvement.
- 4. Keep both the likert scale and written comments in mind while reading through the report. High scores (4+) suggest student consensus indicating a strength. On the other hand, low scores (2-) should be considered as an area that requires immediate developmental focus based on student feedback.

B. NOMINATION FOR TEACHING AWARDS

I would like to nominate MENG RUIJIE for teaching awards

Comment

- She is very prepared and can convey things in a highly concise manner. She is always very patient and responsive.

- good

C. STUDENT FEEDBACK SCORES

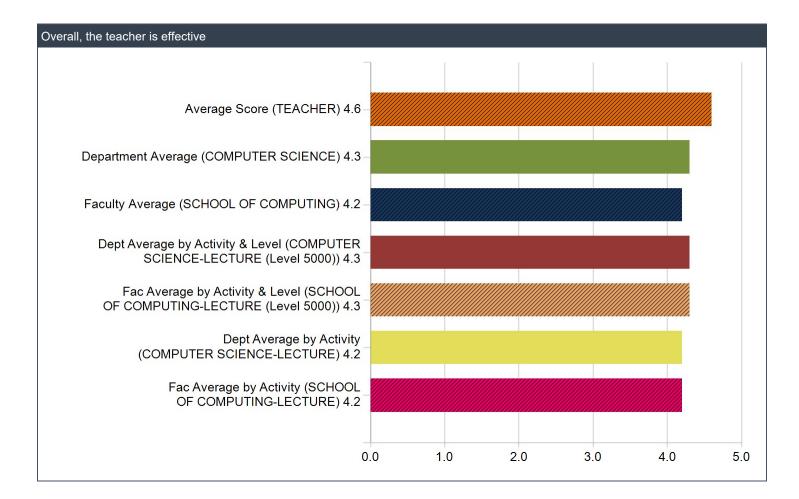
(i) Rating Score

Question	Average Score (TEACHER)		Department Average (COMPUTER SCIENCE)		Faculty Average (SCHOOL OF COMPUTING)	
	Mean	Standard Deviation	Mean	Standard Deviation	Mean	Standard Deviation
Overall, the teacher is effective.	4.6	0.5	4.3	0.8	4.2	0.8

Question	Average Score (TEACHER)	Dept Average by Activity & Level (COMPUTER SCIENCE- LECTURE (Level 5000))	Fac Average by Activity & Level (SCHOOL OF COMPUTING- LECTURE (Level 5000))	Dept Average by Activity (COMPUTER SCIENCE- LECTURE)	Fac Average by Activity (SCHOOL OF COMPUTING- LECTURE)
	Mean	Mean	Mean	Mean	Mean
Overall, the teacher is effective.	4.6	4.3	4.3	4.2	4.2

Response Count

2



Question		age Score ACHER)	A\ (COI	oartment verage MPUTER IENCE)	(SCI	ty Average HOOL OF IPUTING)
	Mean	Standard Deviation	Mean	Standard Deviation	Mean	Standard Deviation
The teacher has enhanced my thinking ability.	4.5	0.5	4.3	0.8	4.2	0.8
The teacher provided timely and useful feedback.	4.5	0.5	4.2	0.8	4.2	0.8
The teacher has increased my interest in the subject.	4.4	0.6	4.2	0.9	4.2	0.9
Average of Q1-Q3	4.5	0.6	4.2	-	4.2	-

Question	Average Score (TEACHER)	Dept Average by Activity & Level (COMPUTER SCIENCE- LECTURE (Level 5000))	Fac Average by Activity & Level (SCHOOL OF COMPUTING- LECTURE (Level 5000))	Dept Average by Activity (COMPUTER SCIENCE- LECTURE)	Fac Average by Activity (SCHOOL OF COMPUTING- LECTURE)
	Mean	Mean	Mean	Mean	Mean
The teacher has enhanced my thinking ability.	4.5	4.4	4.4	4.2	4.2
The teacher provided timely and useful feedback.	4.5	4.3	4.3	4.2	4.1
The teacher has increased my interest in the subject.	4.4	4.3	4.3	4.2	4.1
Average of Q1-Q3	4.5	4.3	4.3	4.2	4.2

Department Specific Questions

Question		age Score ACHER)	Av (COI	oartment /erage MPUTER IENCE)
	Mean	Standard Deviation	Mean	Standard Deviation
The teacher engaged me in useful interactions that have enhanced my learning.	4.4	0.5	4.2	0.8

Question		age Score ACHER)	Department Average (COMPUTER SCIENCE)	
	Mean	Standard Deviation	Mean	Standard Deviation
The teacher's attitude and approach encouraged me to think and work in a creative and independent way.	4.4	0.5	4.2	0.8

Question		age Score ACHER)	Av (COI	oartment verage MPUTER IENCE)
	Mean	Standard Deviation	Mean	Standard Deviation
The teacher cares about student development and learning.	4.4	0.6	4.3	0.8

(ii) Distribution of Responses and Additional Statistics

1. The teacher has enhand	ced my th	ninking ability.		2. The teacher provided ti	mely and	d useful feedback.	
Strongly Agree (7) - Agree (7) - Neutral (0) - Disagree (0) - Strongly Disagree (0) - [Total (14)] -	0% 0% 0%	50% 50%		Strongly Agree (7) Agree (7) Neutral (0) Disagree (0) Strongly Disagree (0) [Total (14)]	0% 0% 0%	50% 50%	
	D	50%	<mark>100</mark> %		0	50%	100%
Statistics			Value	Statistics			Value
Response Count			14	Response Count			14
Mean			4.5	Mean			4.5
Median			4.5	Median			4.5
Mode			5, 4	Mode			5, 4
80th Percentile			5.0	80th Percentile			5.0
Standard Deviation			0.5	Standard Deviation			0.5
Positive Feedback			100%	Positive Feedback			100%
				L			
3. The teacher has increa	sed my ir	nterest in the subjec	ot.	4. Overall, the teacher is e	ffective.		
Strongly Agree (6) Agree (7) Neutral (1) Disagree (0) Strongly Disagree (0)	7% 0%	nterest in the subject 43% 50%	ct.	Strongly Agree (8) Agree (6) Neutral (0) Disagree (0) Strongly Disagree (0)	0% 0%	43%	
Strongly Agree (6) Agree (7) Neutral (1) Disagree (0) Strongly Disagree (0) [Total (14)]	7% 0%	43%	ct. 100%	Strongly Agree (8) Agree (6) Neutral (0) Disagree (0) Strongly Disagree (0) [Total (14)]	0% 0%	///////////////////////////////////////	100%
Strongly Agree (6) Agree (7) Neutral (1) Disagree (0) Strongly Disagree (0) [Total (14)]	7% 0% 0%	43% 50%		Strongly Agree (8) Agree (6) Neutral (0) Disagree (0) Strongly Disagree (0) [Total (14)]	0% 0% 0%	43%	100% Value
Strongly Agree (6) Agree (7) Neutral (1) Disagree (0) Strongly Disagree (0) [Total (14)]	7% 0% 0%	43% 50%	100%	Strongly Agree (8) Agree (6) Neutral (0) Disagree (0) Strongly Disagree (0) [Total (14)]	0% 0% 0%	43%	
Strongly Agree (6) Agree (7) Neutral (1) Disagree (0) Strongly Disagree (0) [Total (14)]	7% 0% 0%	43% 50%	100% Value	Strongly Agree (8) Agree (6) Neutral (0) Disagree (0) Strongly Disagree (0) [Total (14)]	0% 0% 0%	43%	Value
Strongly Agree (6) Agree (7) Neutral (1) Disagree (0) Strongly Disagree (0) [Total (14)] (Statistics Response Count	7% 0% 0%	43% 50%	100% Value 14	Strongly Agree (8) Agree (6) Neutral (0) Disagree (0) Strongly Disagree (0) [Total (14)] Statistics Response Count	0% 0% 0%	43%	Value 14
Strongly Agree (6) Agree (7) Neutral (1) Disagree (0) Strongly Disagree (0) [Total (14)] (Statistics Response Count Mean	7% 0% 0%	43% 50%	100% Value 14 4.4	Strongly Agree (8) Agree (6) Neutral (0) Disagree (0) Strongly Disagree (0) [Total (14)] Statistics Response Count Mean	0% 0% 0%	43%	Value 14 4.6
Strongly Agree (6) Agree (7) Neutral (1) Disagree (0) Strongly Disagree (0) [Total (14)] Statistics Response Count Mean Median	7% 0% 0%	43% 50%	100% Value 14 4.4 4.0	Strongly Agree (8) Agree (6) Neutral (0) Disagree (0) Strongly Disagree (0) [Total (14)] Statistics Response Count Mean Median	0% 0% 0%	43%	Value 14 4.6 5.0
Strongly Agree (6) Agree (7) Neutral (1) Disagree (0) Strongly Disagree (0) [Total (14)] (Statistics Response Count Mean Median Mode	7% 0% 0%	43% 50%	100% Value 14 4.4 4.0 4	Strongly Agree (8) Agree (6) Neutral (0) Disagree (0) Strongly Disagree (0) [Total (14)] Statistics Response Count Mean Median Mode	0% 0% 0%	43%	Value 14 4.6 5.0 5

The teacher engaged me in useful interactions that have enhanced my learning.

The teacher engaged me enhanced my learning.	in useful	interactions th	nat have
Strongly Agree (6) Agree (8) Neutral (0) Disagree (0) Strongly Disagree (0) [Total (14)]	0% 0% 0%	43% 5 50%	7%
Statistics			Value
Response Count			14
Mean			4.4
Median			4.0
Mode			4
80th Percentile			5.0
Standard Deviation			0.5
Positive Feedback			100%

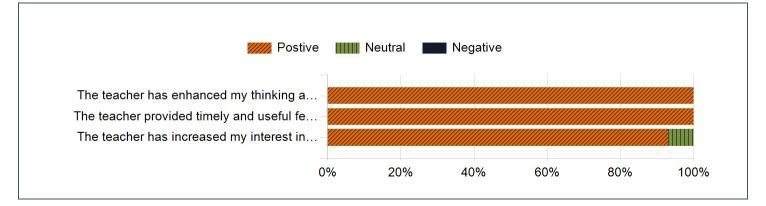
The teacher's attitude and approach encouraged me to think and work in a creative and independent way.

The teacher's attitude and approach encouraged me to think and work in a creative and independent way.							
Strongly Agree (6) Agree (8) Neutral (0) Disagree (0) Strongly Disagree (0) [Total (14)]	0%	439	57%	100%			
Statistics				Value			
Response Count				14			
Mean				4.4			
Median				4.0			
Mode				4			
80th Percentile				5.0			
Standard Deviation				0.5			
Positive Feedback				100%			

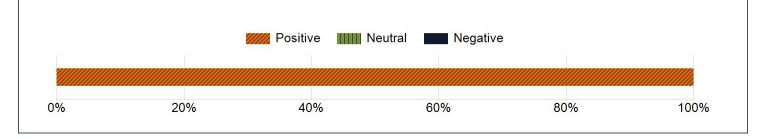
The teacher cares about student development and learning.

The teacher cares about student of	development and le	arning.
Strongly Agree (6) Agree (7) Neutral (1) 7% Disagree (0) 0% Strongly Disagree (0) 0% [Total (14)] 0	43% 50% 50%	100%
Statistics		Value
Response Count		14
Mean		4.4
Median		4.0
Mode		4
80th Percentile		5.0
Standard Deviation		0.6
Positive Feedback		93%

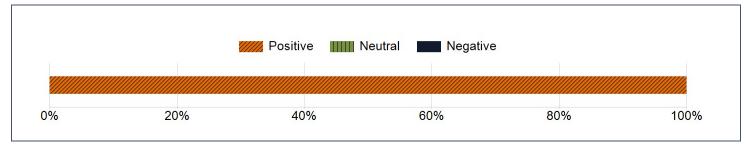
(iii) Scale Distribution of Responses



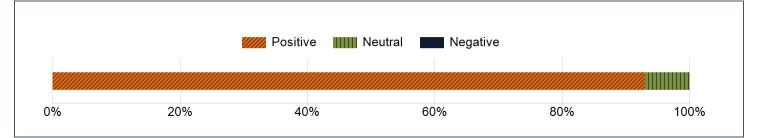
The teacher engaged me in useful interactions that have enhanced my learning.



The teacher's attitude and approach encouraged me to think and work in a creative and independent way.



The teacher cares about student development and learning.



(iv) Rating Scores vs. Gender

Question	М	F	Overall
The teacher has enhanced my thinking ability.	4.6	4.0	4.5
The teacher provided timely and useful feedback.	4.5	4.5	4.5
The teacher has increased my interest in the subject.	4.4	4.0	4.4

D. STRENGTHS

What are MENG RUIJIE's strengths?

Comments
She is very prepared and can convey things in a highly concise manner. She is always very patient and responsive.
Put in effort to ensure understanding of the assignment and was always open for discussions and doubts after the lecture.
Clear and concise
Helpful QA!
Keen on answering students' questions about assignments

E. AREAS FOR IMPROVEMENT

What improvements would you suggest to MENG RUIJIE?

Comments
Nothing
NA
None

F. SELF-REFLECTION

- 1. When comparing these results to the previous year's results, what areas have shown improvement?
- 2. What areas remain to be improved and what are the necessary steps / actions to do so?
- 3. Are there colleagues who could potentially guide me?
- 4. Are there issues that require departmental or institutional support?